

# FREIGHT-WEIGH ABOVE GROUND WEIGHBRIDGE

- Strong designTrade approved
- Customised to your needs





Weighing Equipment / Weighbridges

## Freight-Weigh Weighbridge



- cross-braced every 5 metres to prevent twisting, and strong 8mm welds
- Galvanised steel frames and components to prevent corrosion
- Weatherproof hermetically sealed load cells made of 17-4PH stainless steel
- 150mm clearance underneath weighbridge allows access for cleaning
- **NMI Trade Approved**
- Steel or concrete deck options
- Can have split decks for axle weighing on 4.5t p/axles trucks
- Weighbridge can be customised to your business needs with an availability of several add-on accessories







Weighing Equipment / Weighbridges

# Freight-Weigh Weighbridge

#### BENEFITS

- Great investment for efficiency and safety
- Prevent overloading vehicles to comply with Chain of Responsibility legislation
- Avoid fines, damage to vehicles and possible accidents
- Check incoming goods to ensure you are getting what you pay for
- Check outgoing vehicles to ensure you are not giving away extra goods
- Above ground weighbridges can be relocated at a later date
- Cheaper to install than pit weighbridges because they require less civil work
- Better water drainage than pit weighbridge



# Semi-permanent, strong weighbridge at a lower cost than inground installation

### DECK SURFACE

#### **■ CONCRETE DECK**

Concrete is ideal for permanent installations with heavy load applications

- Up to 30% less cost than steel
- Concrete doesn't rust
- Concrete will last longer than a steel deck
- Provides better traction when wet
- Not affected by most chemicals

### STEEL DECK

Ease of installation of a steel deck makes this material ideal if you need to relocate

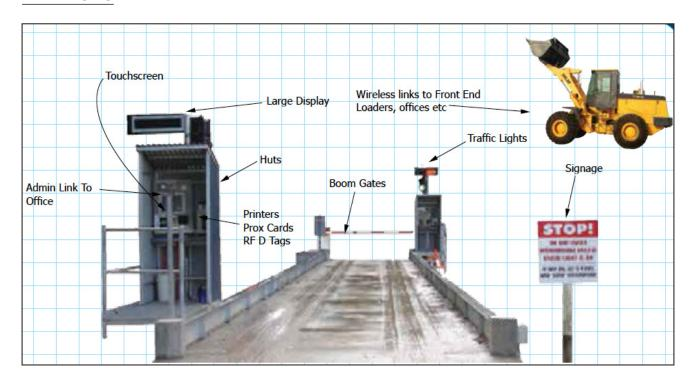
- Steel decks fabricated offsite and installed by crane forklift so installation is quicker
- Steel deck won't crack like concrete
- Eliminates the lengthy cure time needed for concrete decks
- Checker plate reduces slipperiness



Weighing Equipment / Weighbridges

## Freight-Weigh Weighbridge

### **ADD-ONS**



#### **SAFETY & TRAFFIC ADD ONS**

- SECURITY CAMERAS → Video all traffic entering and leaving your weighbridge
- TRAFFIC LIGHTS → Green and Red light to prompt drivers to enter or leave
- GUARD RAILS ↓ Safety precaution for vehicles and pedestrians
- BOOM GATES ↓ Control traffic entering and leaving the weighbridge





# Customise your weighbridge to increase safety & productivity

#### **DISPLAY ADD ONS**

- DIGITAL INDICATORS → Capture and view information from weighbridge
- LARGE REMOTE DISPLAYS ↓ Suitable for outdoor use and







Weighing Equipment / Weighbridges

# Freight-Weigh Weighbridge

### **ADD-ONS**

#### QUALITY CONTROL ADD-ONS

■ WHEEL WASHERS →
Wash any contaminants off wheels of vehicles entering and leaving the site

■ WIRELESS LINK TO FRONT END LOADERS ↓
Send recorded data from the bucket to the cab, or to the weighbridge office





# Comply with EPA regulations -

wheel washers minimise contaminants entering your site or soiling public roads exiting your site







### ■ REMOTE MANAGEMENT ADD ONS

**► ■ DRIVER CONTROL STATIONS** 

Run unmanned sites - customisable for your business

■ CONTROL HUTS <a> □</a>

Built offsite and delivered to your site for quick and easy set-up



Weighing Equipment / Weighbridges

# Freight-Weigh Weighbridge

### **ADD-ONS**

## ■ REPORTING ADD ONS

 $\blacksquare$  PRINTERS  $\rightarrow$ 

Print tickets for customer and office records



#### ■ ACCOUNTING SYSTEM INTERFACING SOFTWARE

We can customise software to suit your specific requirements:

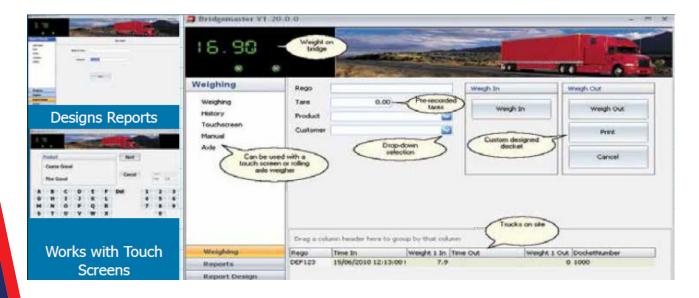
- Records weights into databases
- Integrates with your accounting package
- Print invoices and dockets
- Meets EPA requirements
- Stores transaction history
- Manned & unmanned computer solutions
- Send reports to email via CSV, PDF, TXT with formats of your choice. Fully customisable.
   Similar functionality you get with MS Access or SQL Databases.
- Print reports on the fly

Our software solutions will help streamline your business at the weighbridge and in the admin office

### • TRUCK FLEET MANAGEMENT SOFTWARE $\psi$

More software customisation options available. Talk to our consultants about your specific requirements so we can find the best software features to connect your weighbridge and business.

- Drivers & Operators can enter details of loads
- Take pictures of weighed vehicle
- Linked to a video camera every vehicle weighed can be photographed for visual confirmation

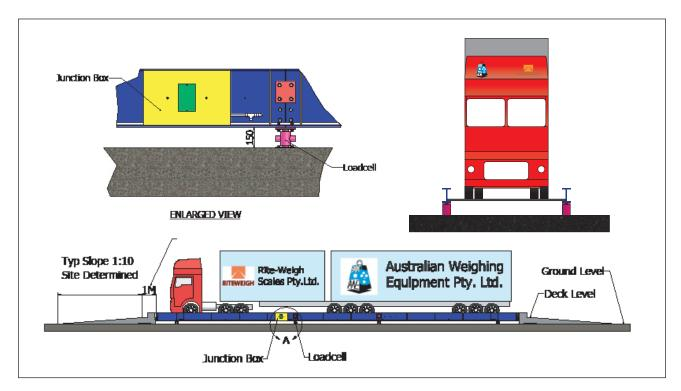




Weighing Equipment / Weighbridges

# Freight-Weigh Weighbridge

## ■ DIMENSIONS / NMI approved portable weighbridge



### **■ SPECS**

Model	Single Deck and Multi Deck
Maximum Axle Loading	Single Axle 9 Tonne Tandem Drive Axle 16.5 Tonne Tri Drive Axle 20 Tonne
Designed Axle Spacing	1.3 Metre
Standard Capacities	10 Tonne, 30 Tonne, 60 Tonne, 80 Tonne, 100 Tonne - Other capacities available upon request
Accuracy	± 10 KG, ± 20 KG, ± 50 KG
Construction	Galvanised Steel Installation

Deck Construction	Steel or Concrete
Load Cell Mode	Titan Industrial Stainless Steel (Hermetically sealed IP68)
Load Cell Capacity (each)	20,000 KG, 40,000 KG, 45,000 KG
Sealing & Load Cell Cabling	Rigid PVC & Flexible Steel Conduit
Digital Indicator	Gedge Instrument
Design Loading	Designed to comply with RTA Axle load limits
<b>Ground Compaction</b>	160 kPa required
NMI Approved (For Trade Version Decks)	Load cell Weighbridge 6B/206

### **■ ORDER CODES**

Order Code	Description	Load Cells
AWE-WB-AG xxxx	4 x 3m or 5.5m	4
AWE-WB-AG xxxx	6 x 3m or 5.5m	4
AWE-WB-AG xxxx	8 x 3m or 5.5m	4
AWE-WB-AG xxxx	9 x 3m or 5.5m	4
AWE-WB-AG xxxx	10 x 3m or 5.5m	4
AWE-WB-AG xxxx	12 x 3m or 5.5m	4
AWE-WB-AG xxxx	18 x 3m or 5.5m	6
AWE-WB-AG xxxx	20 x 3m or 5.5m	6
AWE-WB-AG xxxx	26 x 3m or 5.5m	8
AWE-WB-AG xxxx	28 x 3m or 5.5m	8
AWE-WB-AG xxxx	30 x 3m or 5.5m	8

Order Code	Description	Load Cells
AWE-WB-AG xxxx	32 x 3m or 5.5m	10
AWE-WB-AG xxxx	33 x 3m or 5.5m	10
AWE-WB-AG xxxx	36 x 3m or 5.5m	10
AWE-WB-AG xxxx	40 x 3m or 5.5m	12
AWE-WB-AG xxxx	44 x 3m or 5.5m	12
AWE-WB-AG xxxx	Centre Travel Stops - Weigh- bridge Set	
AWE-WB-AG xxxx	Quad Deck - includes side travel stops 28m (4-6-8-10)	12



Weighing Equipment / Weighbridges

## Freight-Weigh Weighbridge

### AWE - THE BEST IN THE BUSINESS

AWE has built a reputation in providing world class products and services to customers from a wide range of industries for many unique applications. All the products come with AWE Quality Guarantee-giving you the assurance that they have been tested to meet or exceed the specifications and requirements of your application.

At AWE, it's more than just delivering perfectly-designed equipment, it also requires a team of dedicated people who will back you up with great service and support. Any servicing, installation and technical support issues you encounter can be addressed either onsite or remotely by our engineers and tradesmen who carry qualifications as:

- Licensed Tradesmen
- Mechanical Engineers
- **Electrical Engineers**
- Structural Engineers
- Draftsmen
- Fitter & Turners
- Boilermakers
- Fully Qualified Scale Makers
- Electronic Technicians
- Instrument Fitters
- Electricians
- Service Technicians
- **Project Managers**
- Formworkers
- Concreters

Call AWE today. We will find the right solution for your individual needs.


# If you have questions about

- weighing equipment
- packaging equipment
- bulk materials handling
- componentry

call the sales team at AWE Group to find the right solution for your individual needs.



### **■ AWE PRODUCT RANGE**





Load Cells



Scales



Crane Scales



Indicators



**Onboard Weighing** 





Maintenance



Weighing Equipment / Weighbridges

# Freight-Weigh Weighbridge

#### ■ WHO IS "AUSTRALIAN WEIGHING EQUIPMENT GROUP"

Jeff & Trevor Baillie started Australian Weighing Equipment (or AWE) in 1981, focusing on weighing solutions based on engineering principles. For nearly 40 years AWE has built its reputation as a leading supplier of robust weighing, packaging & bulk handling equipment. Our innovative engineering and continuous product developments have led to designs that will stand up to the rigours and demands of your applications.

AWE has increased its investment in manufacturing facilities with a new 3,200sq/m factory in Sydney which features;

- A CNC Machine Shop
- Heavy Metal Fabrication Shop
- Larger work areas for our team of qualified tradesman

Acquisitions of Bradwood Packaging and Dendy Packaging and Design Engineering has increased our packaging and engineering experience.

In 2008, AWE established a manufacturing facility in China - AWE Group Packaging and Bulk Materials Handling Equipment, a purpose-built 5,000sq/m factory in Suzhou China (70kms From Shanghai).

All of the products we offer are Australian designed and manufactured under our strict quality control system in our own factories both locally and internationally.

### ■ LOCATIONS OF AUSTRALIAN WEIGHING EQUIPMENT



Australian Weighing
Equipment - Sydney Office

8 Heald Road Ingleburn, NSW 2565



Australian Weighing Equipment - Melbourne Office

37 Barrie Road Tullamarine, VIC 3043



Australian Weighing
Equipment - Brisbane Office

7 Darnick Street Underwood, QLD 4119

### **AUSTRALIAN WEIGHING EQUIPMENT ON SOCIAL MEDIA**



@AustralianWeighingEquipment



@australianweighingequipment



/company/awegroupaustralia



www.youtube.com/AustWeighing



www.awe.com.au

Dealer's Information:

